## Nacalai USA Innovations for Life Sciences. Simultaneous Separation of Fat-Soluble Vitamins by Reversed-Phase HPLC Using a Cholesteryl Group Bonded Stationary Phase.

Toshi Ono<sup>1</sup>, Tsunehisa Hirose<sup>2</sup>, Kazuhiro Kimata<sup>2</sup>

<sup>1</sup>Nacalai USA, Inc., San Diego, United States, <sup>2</sup>Nacalai Tesque, Inc., Kyoto, Japan

## Abstract

Vitamins are essential nutrients for human health, and can be classified as either water-soluble vitamins (B-complex and C) or fat-soluble vitamins (different forms of A, D, E and K). Several methods for the analysis of vitamins have described in the past. Reversed phase C18 columns are often used for the separation of water-soluble vitamins and the baseline separation can be achieved. However, the structural similarities between different forms of fat-soluble vitamins, such as vitamin D2 and D3, have posed chromatographic challenges to analysts interested in quantifying these vitamins within a single run. A cholesteryl group bonded stationary phase demonstrates superior selectivity of the analogs and allows simultaneous separation of 9 fat-soluble vitamins including D2 and D3.

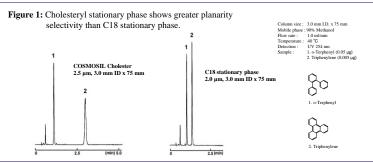
### Introduction

Although small amounts of fat-soluble vitamins are needed for human health, they generally pose a great risk for toxicity when consumed at very high levels. Therefore, it is important to assure the levels of fat-soluble vitamins in food products are accurate. This study demonstrated the characteristics and advantages of a novel cholesteryl group bonded stationary phase for simultaneous determination of fat-soluble vitamins, compared to the most commonly used sub-2  $\mu$ m C18 stationary phases.

# Stationary phase characteristics Silica Gel High Purity Spherical Silica Stationary Phase Cholesteryl group

Average Particle Size 2.5 µm
Average Pore Size 130 Å
Surface Area 330 m <sup>2</sup> /g
Carbon content 21%

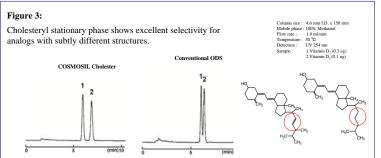
### Stationary phase characteristics: Shape selectivity 1



## Stationary phase characteristics: Shape selectivity 2

## Figure 2: Separation of cis-trans isomers Cholesteryl stationary phase offers improved resolution of geometric isomers. COSMOSIL Cholester 2.5 µm 3.0 mm ID x 75 mm 2.0 µm C18 stationary phase 3.0 ID x 75 mm 2.0 µm C18 stationary phase 3.0 ID x 75 mm 4. cis-Silbene 0.1 mg/m 1. cis-Silbene 0.2 mg/m 1. cis-Silbene 2. runs-Silbene

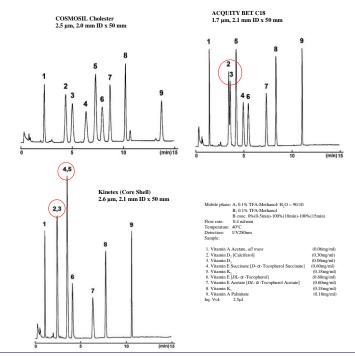
## Stationary phase characteristics: Analog selectivity



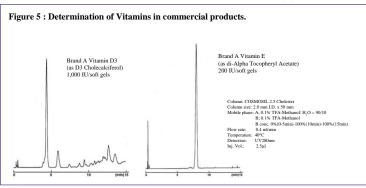
## Simultaneous Determination of 9 Fat-soluble Vitamins

Figure 4 : Separation of fat-soluble vitamins mixture

Cholesteryl stationary phase shows excellent resolution for all these 9 fat-soluble vitamins compared with  $1.7~\mu m$  UHPLC C18 stationary phase and  $2.6~\mu m$  core shell column.



#### Determination of Vitamin D and E in commercial supplement



#### Conclusions

- COSMOSIL Cholester shows greater shape selectivity and better resolution for analogs with subtly different structures.
- Although sub-2 µm and core shell particles are used for very fast and high efficiency separation, conventional phase chemistries may not provide optimal separations for some compounds with structural similarities.
- COSMOSIL Cholester provides excellent resolution for the simultaneous separation of fat-soluble vitamins.